LESSON 1: Let's go to the zoo!

LESSON 2: In the wild!

LESSON 3: Let's go green!

UNIT 4 Ecofriendly



'Great project! Let's all do it!'

www.ecofriendly.gr

We can make an eco-difference!

Tell us what you know about:

Animals in danger
 Zoos around the world

Recycling

Find more and share it with your e-friends!

We must know more about our planet!

We must all help our home!

- 1. Think before you bin!
- 2. Karla and Riziki's new family!
- 3. The wolf is in danger! We must do something!

Start / Yahool - Microsoft Int...

'These links can help me with my project!'



Match the links (1-3) with the photos (A-D). There is an extra photo.









Unit 4 you will...

READ

- a zoo map & a guide book page
- signs / notices
- a quiz on animal facts
- encyclopedia entries about animals
- a poster about recycling

LISTEN TO

- a zoo keeper talking about his day at work
- a radio programme about the environment

TALK ABOUT

- rules for children with pets
- animals, their habits & abilities
- the environment and how to protect it

WRITE

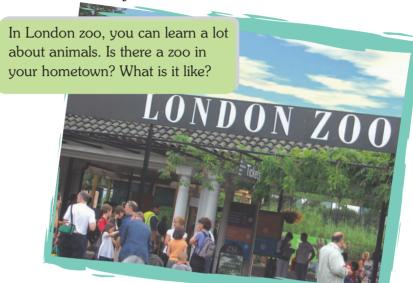
- facts about animals in danger
- an e-mail about how to protect the environment
- a mini zoo guide book
- a leaflet about recycling

LINK TO

Maths
 Environmental Studies
 Geography
 Art
 Information Technology

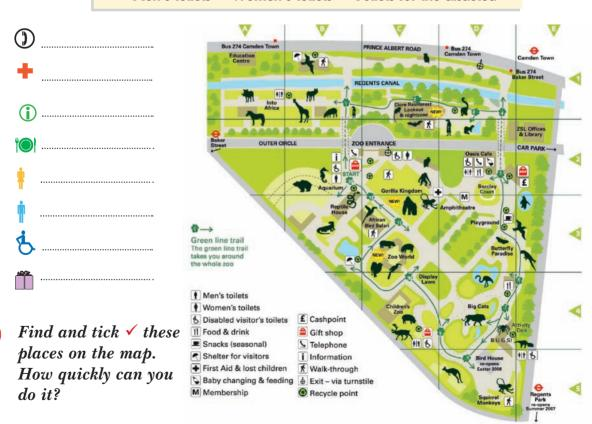
We are in London. David is visiting the zoo with his class. He wants to take part in the e-project so he needs some information about animals.







- David has got a zoo guidebook and a zoo map. They help him go around the place. What do these symbols from the map mean? Write the words next to the symbols.
 - Food First Aid Gift shop Information Kiosk Telephone
 Men's toilets Women's toilets Toilets for the disabled

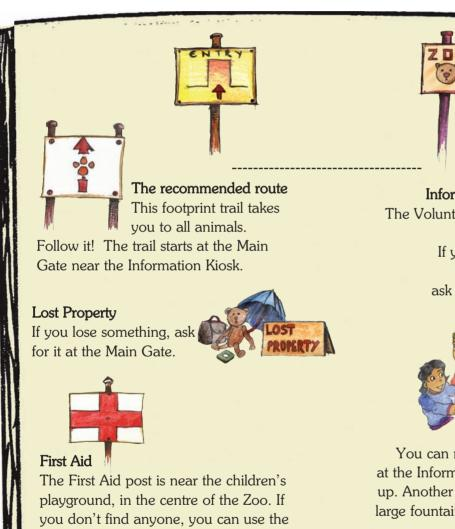


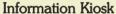
(3) What other information can you find in a zoo guidebook? In pairs, make a list.

Let's go to the zoo!

- Have a look at this page from the zoo guidebook and choose the correct heading (a-d) for it.
 - a. Finding your way around
 - b. Don't miss!

- c. Information about animals
- d. Eating and shopping





The Volunteers are here to help you.

If you need any information, ask one of them.





Meeting Place

You can meet your family or group at the Information kiosk if you get split up. Another good meeting place is the large fountain at the centre of the Zoo.

adapted from London Zoo (2001) YOUR GUIDE TO LONDON ZOO

5	Read the	text again.	Where in	the	zoo	can you	go
---	----------	-------------	----------	-----	------------	---------	----

a. if you l	lose your i	bag?

telephone outside the post.

b. if you don't feel good?

c. if you want information about an animal?

d. if you want to meet somebody?

 •••	• • • • • • • • • • • • • • • • • • • •	• • • • • • • • • • • • • • • • • • • •
•••		



Vocabulary Link

Guessing words from context

Find these words in the text, page 43. What do they mean? Match (1-4) with (a-d).

1. a volunteer ... a. marks on the ground you follow

2. a trail ... b. it sends up water

notices (1-8) with the sentences (a-g). There is an extra notice.

4. a playground ...

3. a fountain ... c. he/she works without getting any money

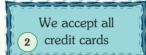
d. children can play there

At the zoo

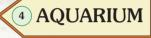
These notices are in the zoo. What do they mean? Match the

Task 17 - p.172

1 Kid's meal - £4
Family meal (4 persons) - £12



DON'T DROP LITTER



Map inside 5

Giraffe House 6

7 CHILDREN'S ZOO

8 Next stop
Water birds

- a. If you want to see the penguins, go on.
- b. There are many farm animals here like sheep, cows and ducks.
- c. There are very tall animals here.

- d. It's full of fish.
- e. Keep the area clean.
- .. f. There's a map in the guide.
- g. You don't need much money here



Listening

David and his class talked to one of the zoo keepers. What do you think he does every day?

1 Listen to the zoo keeper talking about his day at work and do tasks a and b.



a. Which animals does he take care of?

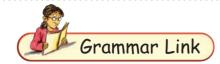


Penguins Hippos Elephants

- b. Tick ✓ his duties. There are 2 extra ones.
- \square 1. Check the animals.
- \square 2. Train the animals to do things.
- \square 3. Walk with the animals.
- \square 4. Prepare food for the animals.
- ☐ 5. Clean their house.
- \square 6. Feed the animals.

2 Would you like to work as a zoo keeper? Why/Why not?

Let's go to the zoo!



Imperative

- Look at these signs from the zoo.

 Which one tells us what to do?..... Which one tells us what not to do?.....
 - a. Don't drop litter

see Grammar Appendix, page 148-149



b. **Follow** the trail



2 In pairs, match the phrases (1-6) with (a-f). Tell each other what to do and what not to do at the zoo. Then, write the sentences under the pictures (A-F) to make signs for the zoo.

1. touch	 a. our website
2. feed	 b. information here
3. ask for	 c. noise
4. tap	 d. on the glass
5. make	 e. the animals
6. visit	 f. the animals







B.



×

D.

E.

F.

If-sentences

- 3 Look at the example sentences and complete the grammar table.
 - If you **need** information, **ask** a volunteer.
 - If you don't find anyone, you can use the telephone near the door.

Clause 1
If + simple present

Clause 2

can / can't +

to tell somebody what to do and what not to do in a situation

see Grammar Appendix, page 149.



D0s

Speaking

- What do you think these paintings show? Discuss.
- In pairs, talk about DOs and DON'Ts for looking after a pet. Make a list and present it to the class.



Take your pet to the vet. Don't give your pet a lot of food.



Pierre-Auguste Renoir Sleeping girl

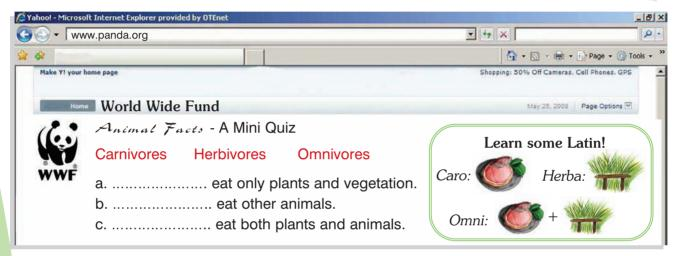


Melanie Springbett Carrie's family



Do this quiz, in pairs. The information on the screen can help you.





- 2 David is sending this information about animals in danger to the e-group. Read his project (page 47) quickly to find what each animal eats. How much time do you need?
- Read the project again and complete these notes. They can help you with your project.

Task 18 - p.173



A Timber Wolf

- Weight:
- A family pack: up to wolves.
- Wolves eat



A Brown Bear

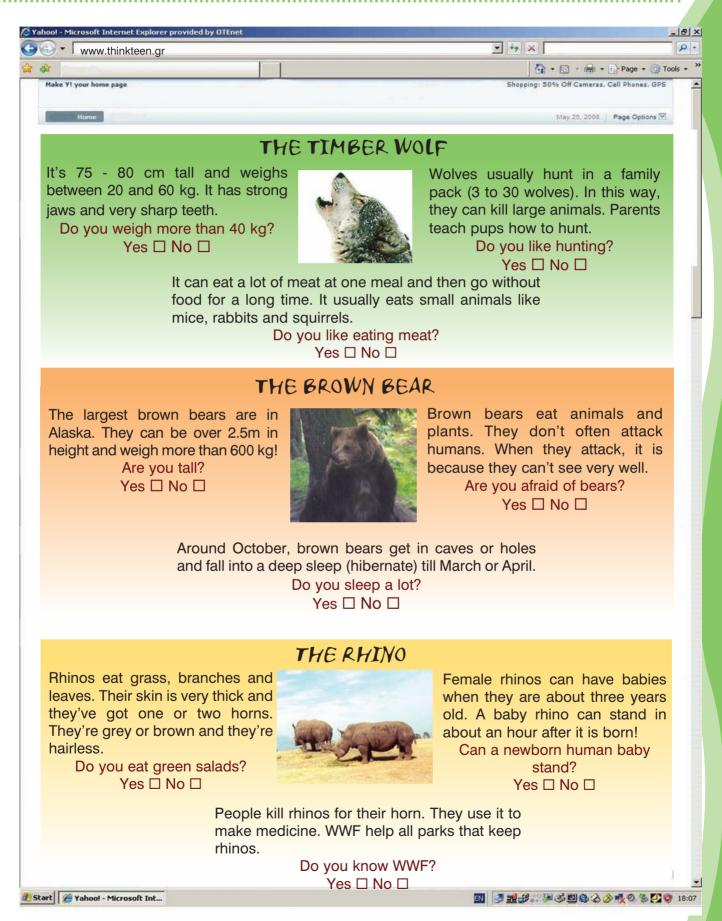
- In you can see very large bears.
- Doesn't normally attack
- Hibernates from till



A Rhino

- A baby rhino can stand when it's old.
- People make from a rhino's horn.

In the wild!





Vocabulary Link

Guessing words from context


Task 19- p.175

Find words in David's project that mean:

Text A: The Timber Wolf
a. the mouth of a wild animal:
b. baby wolves:

Text B: The Brown Bear
c. how tall you are:
d. people:

Text C: The Rhino
e. not thin:
f. without hair:
g. you take it when you're ill



VOCABULARY LEARNING STRATEGIES see page 56



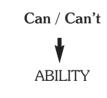
Grammar Link

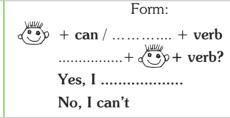
can / can't (ability)

- 1 Look at these example sentences and complete the Grammar table.
 - The timber wolf can eat a lot of meat.
- Can WWF help? Yes, they can.

I don't hibernate.

- The brown bear can't see very well.
- Can a baby rhino run? No, it can't.





can't = cannot

see Grammar Appendix, page 149.

- 2 What can/can't these animals do? In pairs, write as many sentences as possible.
 - e.g. A polar bear can swim in cold water. It can't use sign language. (There is a key on page 131).



polar bear chimpanzee penguin white shark giraffe swim in cold water
climb trees
eat leaves from tall trees
use sign language
hide in the snow



3 What else can these or other animals do? Tell the class what you know.



Animal facts

- Work in groups of four.
- Find a name for your team.
- Look at the animal facts in this lesson and/or visit the site of WWF or Arkturos to find out more about animals in danger.
- Find something: • interesting
- strange
- funny

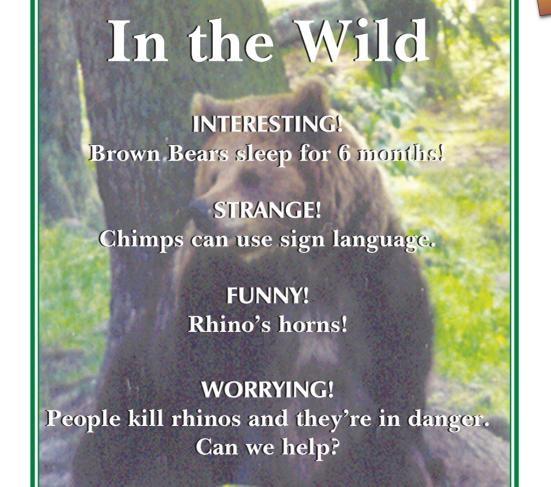
By the COOL TEAM!

Andrea, Lyn, David & Peter

- worrying
- Present the facts on an A4 page. Add headings, colours, draw animals or stick photos. This is what David's team did for the e-group. My Portfolio

Language Bank

- Brown bears sleep for six months! That's strange/interesting, I think.
- What do you think? Do you agree?
- I agree / I don't agree.
- What else?
- What do you find funny/worrying?



Hi everyone,
I've got an eco-project at school. I'm
sending you some questions about
recycling (see attached document).
Please, help me!
Antonio, from Florence (Italy)





◆ 4 1 2 20 TODAY: SUM. 25/5 - WOM. 26/6

What does it mean? Can you see a Greek word in this English word? Can you remember other English words with the same Greek word in them?

2 Which of these can we recycle? Circle. Can you add anything else?

glass bottles can sbatteries magazines plastic bags books new spapers



Reading

Pablo, from Portugal, sent Antonio this recycling poster and some drawings to use with. Choose from the photos (a - f) on page 51 to match each point on the poster (1-5). There is one extra photo.

Task 20 - p.175

We must all help to save our planet! So,

THINK BEFORE YOU BIN!

Believe it or not, we can recycle over half of what we throw away.

WHAT CAN YOU DO?

- 1. Sort the paper, glass and cans from your rubbish. Take them to a recycling point. Ask your parents to help you.
- 2. Buy products you can easily recycle, like ketchup in glass bottles.
- 3. Form an 'eco team' at school, ask for a recycling bin and get down to work!
- 4. Are you on a shopping spree with your friends? Take a large bag with you to put your buys in.
- 5. Don't throw away your old mobile. Some phone stores send old mobiles to people in poor countries.

WE MUST GO GREEN!
RECYCLING IS JUST THE BEGINNING.











a









Vocabulary Link

Guessing words from context

Find these words on the poster and match them with their meanings. The text can help you.

Task 21-p.176

- 1. throw away 2. sort 3. recycling point 4. eco team 5. get down to
- a. start b. go to the shops and spend a lot of money c. put something in the bin
- d. shops
- e. shopping
- f. you take things for recycling there
- g. they organise recycling
- h. put things in groups

The Environment

7. buys

8. stores

Put the verbs in the correct box.

6. be on a shopping spree

use / park drop / pick up cut down / plant kill / protect waste / save animals cars / bicycles litter trees water









Grammar Link

must/mustn't

- 1 Look at the example sentences and complete the Grammar table.
 - We must save our planet.

• We mustn't kill animals.

We use / to talk about necessary or important actions.

see Grammar Appendix, pages 150.

You want to protect the environment. Complete the leaflets, in pairs. Use ideas from pages 50-51.



Pronunciation Link

Sentence stress

1 Listen to Kate and Greg, from Liverpool, telling us how to protect the environment. Which words do they stress? Underline them.

We mustn't kill animals!

That's right! We must protect animals!

2 Tell each other what we must / mustn't do for the environment. Stress the right words.



- Read David's e-mail. What is it about?
- Look at David's leaflet. What is it about? How can this idea help our planet?

Antonio@thinkteen.gr

mr. u. s / s 5 2 9 & - s. h. a a Antonio, Next Friday at 7.30, listen to 'Let's protect our Home' on BBC1. It's a radio programme about the environment. I'm also sending you an interesting leaflet. It might help you. David



picture taken from a London Zoo leaflet



Antonio's listening to the radio programme. Listen to the introduction. What is today's programme about? Tick ✓ the correct box.

> Are animals in zoos happy? What can you do to protect animals?

> Wild animals in danger.

Tick \checkmark the ideas the people on the programme have got. There is one extra.

 \square We mustn't cut down the trees in our gardens.

- \square We must keep the animals clean.
- \square We must all write letters to save animals.
- \square We must adopt animals at zoos.

Ideas Bank

Speaking & Writing

You want to send Antonio some ideas about how we can help protect the environment. Discuss in groups and then, tell the class. Which are the top 3 ideas in your class?

Task 22 - p.177

$A_{f greeing}$ / Disa ${f greeing}$

I agree. / That's a great idea. I think this is difficult because I don't agree with you because..

Suggesting

We can

Another good idea is to Why don't we

Let's

I think we must / mustn't ...

ask for a recycling bin

- form eco teams
- collect paper / cans
- put up posters
- organise a 'green day'
- clean up the beach
- collect the rubbish from the park near our school

Add your ideas

Write an e-mail to send some of your ideas to Antonio for his project. Start like this:



Dear Antonio,
We're happy to help you with your project. Here are some of our ideas. First of all, we must ... We can also Another good idea is to

Choose to do one of these projects.



A zoo guidebook



• In groups, make a mini guidebook for foreign students who want to visit a zoo in your area. Think about:


Rules

Kinds of animals

Activities for visitors

Opening hours

- If there is a zoo in your area, go there with a camera. Take photos and collect any material in English you could use for your project.
- If you can't visit a zoo, ask your teacher to help you visit the websites of famous zoos around the world and get ideas for your project.



A leaflet about recycling



Thanks for your help! You're great!

I've got an idea! Let's make a leaflet about recycling and give it to all students of our schools. This is our way to help our home. If you like, send your leaflet to the e-group too.

Antonio

- Find leaflets about recycling in Greek or in English.
- Study the information.
- Study the layout.
- Decide what ideas you want to put in your leaflet.
- Find pictures or drawings. You can take pictures yourself or make your own drawings. They must be black and white.
- Decide on the text of your leaflet.
- Prepare it, make photocopies and give it out to the students.

Self-Assessment

VOCABULARY LINK

(1	Match	the	words	with	the	definitions
١							J

1. jaws	 a. It eats plants.
2. herbivore	 b. You can buy presents there.
3. humans	 c. Put something in the bin.
4. medicine	 d. The mouth of a wild animal.
5. volunteer	 e. You take it when you're ill.
6. trail	 f. People
7. throw away	 g. You can see water animals there.
8. sort	 h. S/he works without getting any money.
9. gift shop	 i. It's on the ground and you follow it.
10. aquarium	 j. Put things in groups.

1 POINT FOR EACH CORRECT ANSWER TOTAL ____/10

2 Choose the correct word.

- 1. Timber wolves between 20 and 60 kgs. a. height b. weigh c. hunt
- 2. We can't without water for a long time.
 a. go b. feed c. buy
- 3. Let's meet at the gate.
 a. trail b. fountain
- 4. If we split, we can meet at the fountain.
 a. out b. up c. without
- 5. Don't on the glass. The monkey doesn't like it.
 - a. tap b. throw c. train
- 6. He the elephants to lift their trunks.
 - a. sorts b. feeds c. trains
- 7. these cans to the recycling point.
 - a. Take b. Waste c. Save

1 POINT FOR EACH CORRECT ANSWER TOTAL /7

GRAMMAR LINK

3 Use the words in brackets to write a new sentence.

c. main

1. You must save water. WASTE 3. A baby rhino doesn't run. CAN'T

2. We must plant trees. CUT DOWN 4. We can clean up the beach. LET'S

2 POINTS FOR EACH CORRECT ANSWER TOTAL ____/8

COMMUNICATION

Fill in the gaps.

People 1...... rhinos for their horns. I 2...... that's worrying. What do you think?

I³......! You're right! We⁴......⁵... kill animals!

1 POINT FOR EACH CORRECT ANSWER TOTAL /5

CHECK YOUR ANSWERS WITH YOUR PARTNER. THEN LOOK AT THE ANSWER KEY ON PAGE 158

0 - 10:

21 - 25 :

26 - 30 :



Self-Assessment

Which is true for you? Put a tick ✓ in the right box.

ed.
ne

: I'm very good! What can I revise?	My Notes:
: I can become better. What should I practise?	
: I must try harder. What do I need to work on?	

FOCUS ON LEARNING NEW VOCABULARY

Tick ✓ the strategies for vocabulary learning that have helped you in this unit. Which strategies do you want to try in the future?

Vocabulary Learning Strategies	Great help!	I'll try
1. Try to guess the meaning of words you don't know.		
2. Make a list of word collocations (e.g. waste / save water).		
3. Highlight new words in texts.		
4. Keep a Vocabulary book.		
5. Make sentences with each new word.		
6. Form WORD GROUPS (e.g. the environment).		
7. Play vocabulary games.		
8. Look a word up in your dictionary.		
9. Try to use the new words when you write or speak.		

